

AIMS Public Health, 5(3): 260–295. DOI: 10.3934/publichealth.2018.3.260 Received: 01 January 2018 Accepted: 12 July 2018 Published: 20 July 2018

http://www.aimspress.com/journal/aimsph

Review

Review of the prevalence of postnatal depression across cultures

Siti Roshaidai Mohd Arifin^{1,*}, Helen Cheyne² and Margaret Maxwell²

- ¹ Department of Special Care Nursing, International Islamic University Malaysia, Kuantan, Pahang, Malaysia
- ² Nursing, Midwifery and Allied Health Professional (NMAHP) Research Unit, University of Stirling Scotland, United Kingdom
- * Correspondence: Email: roshaidai@iium.edu.my; Tel: +6095707268; Fax: +6095133615.

Abstract: The purpose of this review was to examine articles related to recent epidemiological evidence of the prevalence of maternal postnatal depression (PND) across different countries and cultures and to identify specific epidemiological studies that have been carried out exclusively in Malaysia on the prevalence of maternal PND. The review was undertaken in two stages, an initial review and an updated review. At both stages systematic literature searches of online databases were performed to identify articles on the prevalence of maternal PND. A total of 124 articles concerning research conducted in more than 50 countries were included in the final analysis. There were wide variations in the screening instruments and diagnostic tools used although the Edinburgh Postnatal Depression Scale (EPDS) was the most common instrument applied to identify PND. The prevalence of maternal PND ranged from 4.0% to 63.9%, with Japan and America recording the lowest and highest rates, respectively. Within continents, a wide variation in reported prevalence was also found. The reported rates of maternal PND in Malaysia were much higher than that previously documented with a range of 6.8–27.3%. This review indicated that the widely cited prevalence of maternal PND of 10–15% underestimates rates of PND worldwide. The reasons for this variability may not be fully explained by review methods. Future studies should evaluate the nature of women's PND experiences across cultures to explain these wide variations.

Keywords: prevalence; postnatal women; postnatal depression; cultures

Postnatal depression (PND) is one of the most common causes of maternal distress representing a considerable public health problem affecting the mother, her baby, and her family [1]. Within the postnatal period, there is an increase in the physical and emotional demands on the woman and the debility associated with PND may impinge on her capacity as a mother for example, to care for and bond with her new-born. In some instances the woman may be less engaged, and may even react negatively towards the child [2]. Without diagnosis and treatment, maternal PND may affect her ability to participate in normal activities and interfere with her family and other social relationships. These problems can compromise maternal-infant relationships which may be associated with PND have also been shown to be at risk of poor mental health [7–9].

Although these experiences are commonly shared by women across cultures, experiences of PND are not fully shared or similarly expressed by women across the world, with some experiences being more common in certain cultures or countries. For instance, whilst social circumstance and biophysical stressors were described as factors contributing to PND in many countries, issues of culture and traditions were more common in Asian women [10,11]. Considering ways of reducing their distress, Asian women were more likely to describe religious beliefs and social support, whereas European women talked about recognizing their own needs and personal adjustment such as keeping busy and getting out the house every day [10–17]. These findings suggest that culture can affect the way the women interpret their experience of PND, the causes of PND and influences on their coping strategies. Culture can play an important role in women's experience of pregnancy and after childbirth as it is comprised of several shared ideas, values, perspectives, beliefs, and "perceived standards" for emotional and behavioral responses [18].

The prevalence of PND is highly variable in non-western countries and its manifestations may vary across cultures [19,20]. For instance, previous reviews have shown that the prevalence of PND ranged widely from 0 to 60% globally, and from 3.5 to 63.3% in Asian countries [20,21]. These findings suggest that there is a link between the conceptualization of PND and culture yet there is a lack of recent evidence on PND across different countries. Taking an example of Malaysia as an example of a non-western country the aims of this review are twofold:

- (i) To provide recent epidemiological evidence of the prevalence of maternal PND across different countries and cultures.
- (ii) To identify specific epidemiological studies that have been carried out exclusively in Malaysia on the prevalence of maternal PND.

2. Methods

The review was undertaken in two stages: The initial review and a more recent updated review. The initial review was conducted based on the search terms used by Halbreich and Karkun [21]. The updated review was conducted with an improved search strategy. Both reviews were conducted by the first author (MA). Articles were selected based on the inclusion and exclusion criteria (Table 1). Discussions with the second and third author were conducted to resolve any discrepancies in decisions about excluding or including articles.

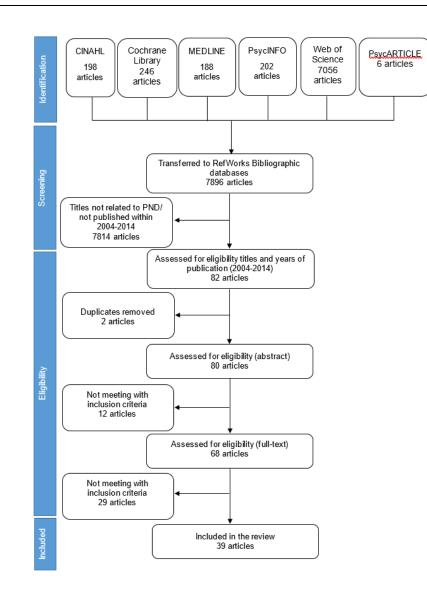
	Initial reviews (2006–2014)	Updated reviews (2010–2016)
Databases	CINAHL, MEDLINE, PubMed, PsycArticles, PsycINFO, Web of Science, and The Cochrane Library.	CINAHL, MEDLINE, PubMed, PsycINFO and ASSIA.
Keywords	Prevalence, postnatal depression, and postpartum depression.	Incidence, prevalence, postnatal depression, postpartum depression, depression, maternal mental health, depressive disorders, puerperal disorders, emotional distress, low mood disorders, after childbirth, psychological distress.
Inclusion criteria	Peer reviewed articles published from 2006–2014, studies that report prevalence of PND within 1–12 months following childbirth, full text available, and English/Malay language publications.	Peer reviewed articles published from 2010–2016, studies that report prevalence of PND within 1–12 months following childbirth, and English/Malay language publications.
Exclusion criteria	Review papers, and PND and/or postnatal women were not the focus of the study.	Review papers, PND and/or postnatal women were not the focus of the study, studies within psychiatric populations, and studies that were conducted among high risk groups of women.
Total studies included in the final analysis	39	104

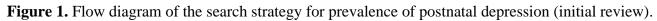
Table 1. Initial and updated review of prevalence of postnatal depression.

2.1. Search strategies

Electronic databases used in both two reviews were: CINAHL, MEDLINE, PubMed, and PsycINFO. In the updated review, PsycArticles were not used as articles in this database are also available in PsycINFO, whereas Web of Science and The Cochrane Library were not used as articles in both databases are also available in ASSIA.

The search strategy for both reviews can be seen in Figure 1. Searches were conducted using the following keywords: Incidence, prevalence, postnatal depression, postpartum depression, depression, maternal mental health, depressive disorders, puerperal disorders, emotional distress, low mood disorders, after childbirth, psychological distress. Keywords were also combined using AND and OR to identify as many articles as possible on the prevalence of maternal PND.





2.2. Inclusion and exclusion criteria

In both reviews, PND is defined as "any depressive symptomatology occurring within the first postnatal year". However, to avoid inclusion of postnatal blues in the reported prevalence, the time frame used in these reviews was 1–12 months following childbirth. For studies that assessed the prevalence at more than one-time point only prevalence within 1–12 following childbirth was included in this review. For studies that included more than one time point within 1–12 months all reported prevalence was included in the review. Studies undertaken within the year 2006–2016 were included because they were more likely to reflect the current state of knowledge on PND. The largest review involving worldwide studies by Halbreich and Karkun [21] only included articles up to 2005. High risk populations (some population groups are at considerably higher risk of developing PND than others such as women with unsuccessful attempted abortions or women who gave birth prior to an earthquake) and psychiatric population (women with known psychiatric diagnosis such as schizophrenia or anxiety disorders) were excluded because their risks developing PND may reach

40–60% [22]. This present review was conducted using scoping review methodology reported in Joanna Briggs Institute Reviewers' Manual 2015 Methodology for JBI Scoping Reviews [23].

3. Results

Findings presented in this section are based on the summary of both the initial and updated reviews. The initial review identified 7896 articles, screened 80 abstracts, and identified 68 full text papers for inclusion. The updated review identified 4828 articles, screened 411 abstracts, and identified 156 full text papers for inclusion. Figures 1 and 2 show the flow diagrams of search strategies used in the initial and updated reviews, respectively.

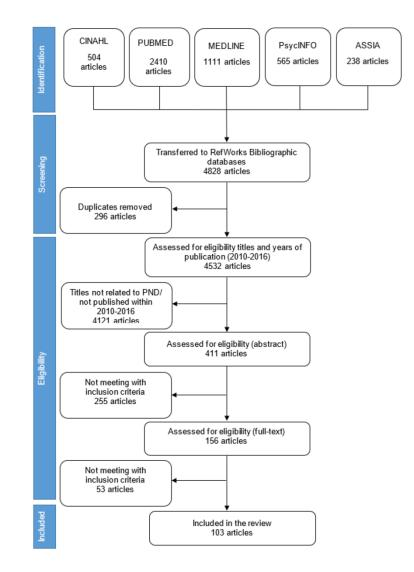


Figure 2. Flow diagram of search strategy for prevalence of postnatal depression (updated review).

The most common reasons for excluding articles in both reviews were that they; did not relate to PND/did not publish within 2006–2014 (initial review) or 2010–2016 (updated review), were not conducted within 1–12 months following childbirth, were not focused on maternal PND, did not report prevalence of maternal PND, were review papers, were conducted among high risk groups of

AIMS Public Health

women, were not in English/Malay language, were duplicate studies, were within a psychiatric population, and were conducted among fathers with PND.

Whilst the initial review finally included 39 articles, 102 articles were included in the updated review. A total of 17 studies were duplicates (found in both reviews) and ultimately 124 articles were included in the final analysis. These studies were conducted in more than 50 countries. Described in relation to continents, 58 studies were conducted in Asia, 22 in North America and seven in South America, 23 in Europe, nine in Australia and New Zealand, and five in Africa. Data extracted from each included study were screening instruments, sample size, time of assessment, study design, study setting, and prevalence of maternal PND (Table 2).

There were wide variations in the screening instruments and diagnostic tools used, although the Edinburgh Postnatal Depression Scale (EPDS) was the most common instrument applied to identify maternal PND. All studies used self-report measure (e.g. EPDS, Patient Health Questionnaire (PHQ), Center for Epidemiological Studies Depression (CES-D) except 11 studies that used diagnostic interviews (e.g. Mini-International Neuropsychiatric Interview (MINI)) or International Statistical Classification of Diseases and Related Health Problems 10th Revision (ICD-10)). A total of 87 studies used translated versions (75 studies used the available translated and validated version, 11 studies used the version that was translated and validated by the authors themselves, and one used non-validated version), 34 studies used the original English version, and three studies did not clearly mention whether the measure was translated. Most studies included were cohort or cross sectional, however, study sample sizes and the timing of assessments varied (39-410 367 participants and 30 days to one year after giving birth) across the 124 studies. The total numbers of participants by continent are: Asia (28,718), North America (309,296), South America (5,934), Europe (426,219), Australia and New Zealand (13,737), and Africa (1,511). The majority of studies were conducted in community settings/outpatient maternity clinics, although there were also studies which analyzed data from large population-based surveys.

Overall, the prevalence of PND ranged from 4.0% to 63.9%, with Japan and America recording the lowest and highest rates of PND, respectively [9,41]. Within continents, a wide variation in reported prevalence was also found. The prevalence of PND varied from 4.0–48.3% in Asia [117,137], 5.0–63.9% in America [38,41], 4.4–22.8% in Europe [78,61], 7.2–50.3% in Africa [54,57], 6.0–32.8% in Australia [86,87], and 7.6–30.9% in New Zealand [90]. Wide variations in the rates of PND have also been reported within Asian countries. For instance, the reported prevalence of PND ranged from 15.8–46.9% in India [101,103] and 9.4–27.4% in China [95,96].

In Malaysia, the prevalence of PND ranged from 6.8–27.3% [122,123]. A total of five Malaysian studies were published between 2006 and 2016 and were included in this review. The prevalence reported in these studies differed as there were differences in study instruments, sample size, time of assessment, study design, and study setting. The EPDS with a cut-off point of 12 was used in all studies except one [122]. The times of assessments used to assess PND in these studies were 4–6 months following childbirth. The sample sizes ranged from 293–979 with a total of 2458 postnatal women involved in the five studies. Three of the studies used a cross sectional design; one was a prospective cohort and one was a population survey. Three of these Malaysian studies were conducted in maternal and child health (MCH) clinics, whereas two of them were conducted in postnatal clinics at a teaching hospital. Whilst three of these studies focussed mainly on Malay women, two included women from other cultural backgrounds, such as Chinese, Indian, and other ethnic minorities.

Region/Country	Authors	Instruments	Sample size (postnatal women)	Time of assessment (after delivery)	Study design	Study setting	Prevalence (%)
America							
US	Levine et al. [24]	ICD-9-CM (English)	161,454	8 weeks, 1 year	Retrospective cohort	Information from the Registry	16.2
	Stone et al. [25]	PHQ-2 (English)	5,395	2, 6 months	Surveys (secondary analysis)	Massachusetts Pregnancy Risk Assessment Monitoring System (MA-PRAMS) 2007–2010 data	14.9
	Lynch and Prasad [26]	PRAMS questionnaire (English)	40,337	2–4 months	Cross-sectional (secondary analysis)	population-based national data from PRAMS	13.3
	Sidebottom et al. [27]	$PHQ-9 \ge 10$ (English)	594	\geq 4 weeks	Prospective	Community health centres	6
	Abbasi et al. [28]	$EPDS \ge 12$ (English)	2972	1 month	Prospective cohort	Hospitals, obstetricians' offices and clinics, and targeted mailings	5.1
	Dolbier et al. [29]	$EPDS \ge 10$ (English)	299	1, 6 months	Cohort	Community child health network	17.5, 17.4
	Pooler et al. [30]	PHQ-2 (English)	75,234	2–6 months	Surveys (secondary analysis)	Pregnancy Risk Assessment Monitoring System (PRAMS) data	13.8
	Schachman and Lindsey [31]	$PDSS \ge 14$ (English)	71	8 weeks	Comparative descriptive	Military Immunization Clinic	50.7
	Sweeney et al. [32]	$EPDS \ge 12$ (English)	46	2 months	Prospective cohort	Obstetrics and gynaecology offices and midwifery offices	10.9
	Wisner et al. [33]	$EPDS \ge 10$ (English)	10,000	4–6 weeks	Sequential case series	obstetric hospital	14.0

 Table 2. Studies on prevalence of postnatal depression.

Continued on next page

Region/Country	Authors	Instruments	Sample size (postnatal women)	Time of assessment (after delivery)	Study design	Study setting	Prevalence (%)
	Dagher et al. [34]	EPDS (cut off point not mentioned) (English)	526	8 weeks	Prospective cohort	Home interview	6.5
	Gress-Smith et al. [35]	$CES-D \ge 24$ (English)	132	5, 9 months	Longitudinal	Hospital	33, 38
	Kornfeld et al.	US Preventive	39	2 months	Retrospective	Academic-based paediatric	15
	[36]	Services Task	38	4 months	(secondary	primary care clinic (new mothers	29
		Force (English)	31	6 months	analysis)	survey data)	26
	Beck et al. [37]	PDSS-Short Form ≥ 14 PHQ-2 (English)	1,566	1–12 months	National survey	Hospital	63
	Gjerdingen et al.	PHQ-9 ≥ 10	464	2 months	Prospective cohort	Family medicine residency	7.1
	[38]	(English)	459	4 months	-	clinics and private paediatric	7.0
			455	6 months		clinics	5.0
			472	9 months			10.2
	Wang et al. [39]	$CES-D \ge 16$	1,364	1	Longitudinal	Hospitals	25.6
		(English)	families	6 months			16.3
	Murphy et al.	$\text{EPDS} \geq 10$	97	4–6 weeks	Cohort	Postnatal clinic	12
	[40]	(Translated, validated)					

Region/Country	Authors	Instruments	Sample size (postnatal women)	Time of assessment (after delivery)	Study design	Study setting	Prevalence (%)
	Le et al. [41]	$PDSS \ge 60$ (Translated, validated by the researcher)	220	6–8 weeks	Longitudinal	Clinics	63.9
	Sorenson et al. [42]	BDI-II (English)	71	6–7 months	An exploratory investigation	Daily newspaper listing parent(s) name and city of residence	15.7
	Mcgrath et al. [43]	$EPDS \ge 13$ (English)	139	2, 6 months	Longitudinal design	Care provider's offices	11, 15
Canada	Verreault et al. [44]	EPDS ≥ 10 (English)	226	3 months	Cohort	Health centre and ultrasound department	16.4
	Dennis et al. [45]	EPDS ≥ 13 (English)	6,421	12 weeks	Cross-sectional survey	Data from the Maternity Experiences Survey of the Canadian Perinatal Surveillance System	8
Greenland	Motzfeldt et al. [46]	$EPDS \ge 13$ (Translated, validated by the researcher)	174	3 months	Cross-sectional	Primary health care	8.6
Argentina	Mathisen et al. [47]	EPDS ≥ 10 (Translated, validated)	86	4–12 weeks	Cross sectional	Private health care centre	37.2
Brazil	Rebelo et al. [48]	EPDS \geq 11 (Translated, validated)	177	30–45 days	Prospective cohort	Antenatal care unit	16.9

Region/Country	Authors	Instruments	Sample size (postnatal women)	Time of assessment (after delivery)	Study design	Study setting	Prevalence (%)
	Matijasevich et al. [49]	EPDS ≥ 11 (Translated, validated)	3,332	3, 12 months	Cohort	Maternity hospitals	34.8, 40.9
	Melo et al. [50]	EPDS ≥ 12 (English)	555	4–6 weeks	Cross-sectional	Prenatal clinic of two public reference centres	10.8
	Lobato et al. [51]	$EPDS \ge 12$ (Translated, validated)	811	46–75 days 76–105 days 106–135 days	Cross-sectional	Primary health care units	21.8 37.5 24.5
	Pinheiro et al. [52]	EPDS ≥ 10 (Translated, validated)	397 366	9–12 weeks, 12 months	Cohort	Brazilian National System of Public Health	22.7 24.6
Mexico	Lara et al. [53]	Structured Clinical Interview (SCID-I; PHQ ≥ 10 (Translated, validated by the researchers)	210	6 weeks, 6 months	Longitudinal	Hospital and community centre	11.4, 9.0
<u>Africa</u>							
Ghana and Ivory	Guo et al. [54]	PHQ-9 ≥ 10 (Translated, validated)	654	3 and 12 months	Cohort	Hospital	11.8, 16.1 and 8.9, 7.2

Region/Country	Authors	Instruments	Sample size (postnatal women)	Time of assessment (after delivery)	Study design	Study setting	Prevalence (%)
Morocco	Alami et al. [55]	$EPDS \ge 13$ M.I.N.I. (Translated, validated)	100	From the first trimester of pregnancy to 9 months after delivery	Prospective cohort study	Primary healthcare setting	17
Nigeria	Abiodun [56]	$EPDS \ge 9$ (Translated, validated by the researcher)	360	6 weeks postnatal	Cross sectional	Primary health care	18.6
South Africa	Stellenberg and Abrahams [57]	EPDS (cut off point not mentioned) (English)	159	6, 10 or 14 weeks	Cross-sectional	Primary health care clinics	50.3
Sudan	Khalifa et al. [58]	EPDS ≥ 12 (Translated, validated by the researcher)	238	3 months	Cross-sectional	Antenatal clinic public tertiary hospitals	9.2
Europe							
England	Leahy-Warren et al. [59]	EPDS ≥ 12 (English)	410,367	6, 12 weeks	Longitudinal	Community sample	13.2, 9.8
France	Gaillard et al. [60]	EPDS ≥ 12 (Translated, validated)	264	6, 8 weeks	Prospective	Public maternity unit	16.7

Region/Country	Authors	Instruments	Sample size (postnatal women)	Time of assessment (after delivery)	Study design	Study setting	Prevalence (%)
	Lambrinoudaki et al. [61]	$EPDS \ge 11$ (Translated, validated)	57	6 weeks	Cross-sectional	University hospital	22.81
	Koutra et al. [62]	EPDS \geq 13 (Translated, validated)	438	8 weeks	Prospective cohort	Maternity clinics	13
	Leonardou et al. [63]	GHQ, BDI and WHOQOL scores (Translated, validated)	81	2 months	Prospective cohort study	Maternity hospitals	12.4
5	Goecke et al. [64]	$EPDS \ge 9 mild$ $EPDS \ge 12$ medium to severe (Translated, validated)	159	6 months	Prospective	Obstetrics and gynaecology clinic	10.1, 1.9
	Zaers et al. [65]	$EPDS \ge 13$ (Translated, validated)	47	6 weeks, 6 months	Prospective longitudinal study	Hospital	22, 21.3
Hungary	Kozinszky et al. [66]	Leverton questionnaire (LQ) score of ≥ 12 (Translated, validated)	Year 1996: 2,333 Year 2006: 1,619	6–10 weeks	Longitudinal	Pregnancy-care centres	15.0 17.4

Region/Country	Authors	Instruments	Sample size (postnatal women)	Time of assessment (after delivery)	Study design	Study setting	Prevalence
Italy Elisei et al.	Elisei et al. [67]	$EPDS \ge 13$ (Not mentioned)	85	3 months	Cohort	Obstetrics and gynaecology clinic	16.7
	Giardinelli et al. [68]	EPDS ≥ 10 (Translated, validated)	590	3 months	Prospective cohort	Obstetrics and gynaecology clinic	13.2
	Banti et al. [69]	$EPDS \ge 13$ SCI DSM-IV (Translated, validated)	1,066	1, 3, 6, 9, 12 months	Longitudinal	Hospital	9.6
Netherlands	Meijer et al. [70]	EPDS ≥ 10 (Translated, validated)	1,276	4–7 months	Prospective cohort	Obstetric care	8.5
	Meltzer-Brody et al. [71]	$EPDS \ge 12$ (Not mentioned)	682	4–12, 12 weeks	Large cohort study	Subjects were from the Netherlands Study of Depression and Anxiety (NESDA)	13, 10
Norway	Glavin et al. [72]	<i>EPDS</i> ≥ 10 (Translated, validated)	2,227	6 weeks after delivery	Cross-sectional study	Well baby clinics	10.1
Portugal Figueiredo a Conde [73]	Figueiredo and Conde [73]	EPDS ≥ 10 (Translated, validated)	260 couples (260 women)	10–14 weeks	Cohort	Obstetrics and gynaecology clinic	11.1
	Maia et al. [74]	$BDI-II \ge 11,$ $PDSS \ge 63$	386	3-months	Longitudinal	Local health medical centres	13.0, 16.8

Region/Country	Authors	Instruments	Sample size (postnatal women)	Time of assessment (after delivery)	Study design	Study setting	Prevalence (%)
	Marques et al. [75]	Diagnostic Interview for Genetic Studies (DIGS), BDI-II (Translated, validated)	382	3 months	Cross-sectional	Mother's local medical centre or homes	11.5, 16.6
Poland	Dudek et al. [76]	EPDS ≥ 12 (Translated, non-validated)	344	6, 12 weeks	Cross-sectional	Obstetrics and gynaecology clinic	16
Serbia	Dmitrovic et al. [77]	$EPDS \ge 12$ Hamilton Depression Rating Scale (English)	195	6–8 weeks	Cross-sectional	Obstetrics and gynaecology clinic	11
Spain	Escriba-Aguir and Artazcoz [78]	EPDS ≥ 11 (Translated, validated)	420	3, 12 months	Longitudinal cohort	Primary care centres	9.3, 4.4
Sweden	Agnafors et al. [79]	EPDS ≥ 10 (Translated, validated)	1,707	3 months	Cohort	Child welfare centres	12.0
	Kerstis et al. [80]	$EPDS \ge 10$ (Translated, validated)	305 couples	3 months	Cohort	Child health centres	16.5

Region/Country	Authors	Instruments	Sample size (postnatal women)	Time of assessment (after delivery)	Study design	Study setting	Prevalence (%)
11 study sites (Belgium, Germany, Italy, Poland and Spain) Australia and New	Grote et al. [81]	<i>EPDS</i> ≥ <i>13</i> (English)	929	2, 3, 6 months postnatal	Cohort study	11 study sites in five countries (specific study setting was not mentioned)	6–8 (Germany and Spain) 13–16 (Belgium, Poland and Italy)
Australia	Mcmahon et al. [82]	M.I.N.I (English)	434	4 months	Prospective cohort	Assisted reproductive technology (art) clinics	8.3
	Woolhouse et al. [83]	EPDS ≥ 13 (English)	1,507	3, 6, 12 months	Cohort	Public hospital	16.1
	Wynter et al. [84]	$EPDS \ge 9$ (English)	172 couples	6 months	Cross sectional	Local government areas	12.2
	Mcmahon et al. [85]	M.I.N.I (English)	541	4 months	Prospective cohort	Assisted reproductive technology clinics	7.9
Austin et al. Brooks et al. [87]	Austin et al. [86]	EPDS score ≥ 13 CIDI (English)	235	2, 4, 6–8 months	Prospective	Obstetric hospital	24.4, 32.8
		$EPDS \ge 13$ (English)	4,838	4, 8, 12, 16, 20, 24 weeks	Large cohort and prospective longitudinal design	Obstetric sites	6.0–9.0

Region/Country	Authors	Instruments	Sample size (postnatal women)	Time of assessment (after delivery)	Study design	Study setting	Prevalence (%)
	Bilszta et al. [88]	$EPDS \ge 13$ (English)	1,958 urban 908 rural	6th week postnatal	Cohort study	Perinatal health services	Urban: 6.6 Rural: 8.5
	Milgrom et al. [89]	$EPDS \ge 13$ (English)	12,361	6th week postnatal	A large prospective cohort study	Maternity hospital antenatal clinics	7.5
New Zealand	Abbott and Williams [90]	$EPDS \ge 13$ (Translated, validated by the researcher)	1,376	6 weeks	Cross-sectional	Hospital and home visits	Samoans: 7.6 Tongans: 30.9
<u>Asia</u>							
Armenia	Petrosyan et al. [91]	EPDS ≥ 12 (Translated, validated by the researcher)	437	1–3 months	Case-control	Primary health care	14.4
Bahrain	Al-Dallal et al. [92]	$EPDS \ge 12$ (Translated, validated by the researcher)	237	8 weeks	Cross-sectional	Primary health care centres	37.1
Bangladesh	Edhborg et al. [93]	EPDS ≥ 10 (Translated, validated)	672	2–3 months	Cohort	Community setting	11
	Gausia et al. [94]	$EPDS \ge 10$ (Translated, validated by the researcher)	346	6–8 weeks	A community-based cohort study	Matlab subdistrict of rural Bangladesh	22

AIMS Public Health

Region/Country	Authors	Instruments	Sample size (postnatal women)	Time of assessment (after delivery)	Study design	Study setting	Prevalence (%)
China Deng et al. [95] Wu et al. [96]	Deng et al. [95]	$EPDS \ge 10$ (Translated, validated)	1,823	4 weeks	Cross-sectional	Tangxia community	27.4
	Wu et al. [96]	EPDS ≥ 11 (Translated, validated)	223	3 months	Longitudinal	Obstetrics and gynaecology outpatient ward	9.4
	Mao et al. [97]	EPDS ≥ 13 (Translated, validated)	376	6–8 weeks	Cross-sectional	Postpartum clinics	14.9
Hong Kong	Ngai et al. [98]	GHQ ≥ 5 (Translated, validated)	200	6 months	Longitudinal	Regional hospital	11.5
	Lau et al. [99]	$EPDS \ge 10$ $EPDS \ge 15$ (Translated, validated)	610	6 weeks	Longitudinal	Obstetric outpatient clinics	31.6 8.7
[100]	Bodhare et al. [100]	PHQ-9 (Translated, validated)	274	6–8 weeks	Cross-sectional	Obstetrics and gynaecology clinic of a teaching hospital	39.8
	Johnson et al. [101]	EPDS \geq 13 (Translated, validated by the researcher)	123	6–8 weeks	Cross-sectional	Maternity hospital	46.9

Region/Country	Authors	Instruments	Sample size (postnatal women)	Time of assessment (after delivery)	Study design	Study setting	Prevalence (%)
	Shivalli and Gururaj [102]	$EPDS \ge 13$ (Translated, validated)	102	4–10 weeks	Cross-sectional	Obstetrics and gynaecology clinic	31.4
	Gupta et al. [103]	PRIME MD Today (PRIMary care evaluation of mental disorders) (Translated, validated)	202	6 weeks	Cross sectional	Postnatal clinic	15.8
Iran	Abdollahi et al. [104]	EPDS \geq 13 (Translated, validated)	1,910	3 months	Longitudinal cohort	Primary health centres	19
	Hosseni et al. [105]	EPDS \geq 13 (Translated, validated)	400	6 to 12 weeks	Cross-sectional	Health centres	40.4
	Abbasi et al. [106]	EPDS \geq 13 (Translated, validated)	416	3 months	Prospective longitudinal	Teaching university hospitals	34.1
	Sadat et al. [107]	EPDS \geq 13 (Translated, validated)	300	2 months and 4 months	Prospective	Health centres	22.3 15.7
	Goshtasebi et al. [108]	EPDS \geq 13 (Translated, validated)	254	4–6 weeks	Prospective study	Hospital	5.5

AIMS Public Health

Region/Country	Authors	Instruments	Sample size (postnatal	Time of assessment (after delivery)	Study design	Study setting	Prevalence (%)
	Taherifard et al.	$EPDS \ge 13$	women) 179	6–8 weeks	Cross-sectional	Obstetrics and gynaecology	34.8
	1 anerijara et al. [109]	$EFDS \ge 15$ (Translated,	1/9	0-0 weeks	Cross-sectional	clinics	34.0
	[109]	(1 ransialea, validated)				cunics	
	Rouhi et al.	EPDS ≥ 13	436	8 weeks	Cross-sectional	Health care centres	36.3
	[110]	(Translated,					
		validated)					
	Kheirabadi et al.	$\text{EPDS} \geq 13$	1,898	6 to 8	Prospective cohort	Health centres	26.3
	[111]	(Translated,					
		validated)					
Israel	Alfayumi et al.	$EPDS \ge 10$	564	4 weeks–7 months	Cross-sectional	Maternal and child health clinics	31
	[112]	(Translated,					
		validated)					
	Glasser et al.	$EPDS \ge 10$	2,326	6 weeks	Prospective cohort	Maternal and child health clinics	16.3
	[113]	(Translated,					
-		validated)			~ · ·		
Japan	Shimizu et al.	$EPDS \ge 9$	65	1, 4 months	Prospective cohort	Obstetrics clinics	16.9, 7.7
	[114]	(Translated, validated)					
	Matsumoto et al.	$EPDS \geq 9$	675	\geq 3 months	Cohort	University hospital and maternity	14.8
	[115]	(Translated, validated)				clinic	
	Miyake et al.	$EPDS \ge 9$	771	3–4 months	Prospective cohort	Municipality of the domicile of	13.8
	[116]	(Translated, validated)				the conception	2010

Region/Country	Authors	Instruments	Sample size (postnatal women)	Time of assessment (after delivery)	Study design	Study setting	Prevalence (%)
	Mori et al. [117]	EPDS ≥ 9 (Translated, validated)	675	5–7, 8–12 weeks	Cohort	University hospital	4
Jordan	Mohammad et al. [118]	$EPDS \ge 13$ (Translated, validated by the researcher)	353	6–8 weeks 6 months	Prospective cross- sectional	Teaching hospital and health clinics	22.1, 21.2
Korea	Park et al. [119]	EPDS ≥ 10 (Translated, validated)	153	4 weeks	Longitudinal	Maternity clinics	42.5
Lebanon	El-Hachem et al. [120]	EPDS ≥ 12 (Translated, validated)	149	30–40 postpartum	Cohort	Hospital	12.8
Malaysia	Yusuff et al. [121]	EPDS ≥ 12 (Translated, validated)	979	1, 3, 6 months	Prospective cohort	Maternal and child health clinics	14.3
	Zainal et al. [122]	M.I.N.I (English)	411	6–8 weeks	Cross-sectional	Postnatal clinic, university hospital	6.8
	Kadir et al. [123]	$EPDS \ge 12$ (Translated, validated)	293	4–6 weeks	Cross sectional study	Postnatal clinic, hospital	27.3
	Azidah et al. [124]	$EPDS \ge 12$ (Translated, validated)	421	4–6 weeks	Cross sectional study	Maternal and child health clinics	20.7

AIMS Public Health

Region/Country	Authors	Instruments	Sample size (postnatal women)	Time of assessment (after delivery)	Study design	Study setting	Prevalence (%)
	Wan Mohd Rushidi et al. [125]	$EPDS \ge 12$ BDI-II \ge 10 CIDI HDRS ICD-I0 (Translated, validated)	354	4–12 weeks	A two-stage population survey	Health centres	16.38
Mongolia	Pollock et al. [126]	WHO Self Reporting Questionnaire (Translated, validated)	1,044	5 to 9 weeks postnatal	Cross-sectional	Hospital/home visit	9.1
Nepal	Giri et al. [127]	$EPDS \ge 10$ (Translated, validated)	346	6, 10 weeks	Cross-sectional	Maternity and women's hospital	30
	Budhathoki et al. [128]	EPDS \geq 13 (Not mentioned)	72	6, 10 weeks	Prospective cohort study	Teaching hospital and district hospital	19.4, 22.2
	Ho-Yen et al. [129]	$EPDS \ge 13$ (Translated, validated)	426	5–10 weeks postnatal	Cross-sectional structured interview study	Hospital's postnatal clinic, rural health posts, wards	4.9
Oman	Al Hinai and Al Hinai [130]	EPDS \geq 13 (Translated, validated)	282	8 weeks	Prospective cohort	Primary healthcare facilities	10.6
Pakistan	Husain et al. [131]	$EPDS \ge 12$ (Translated, validated)	763	\geq 3 months	Cohort study	Maternity and child care centre	38.3

AIMS Public Health

Region/Country	Authors	Instruments	Sample size (postnatal women)	Time of assessment (after delivery)	Study design	Study setting	Prevalence (%)
	Muneer et al. [132]	$EPDS \ge 12$ (Translated, validated)	154	6 weeks postnatal	Cross sectional study	Outpatient sample	33.1
Qatar	Bener et al. [133]	$EPDS \ge 12$ (Translated, validated)	1,379	6 months	Prospective cross- sectional study	Primary healthcare centres	17.6
Saudi Arabia	Alasoom and Koura [134]	EPDS ≥ 10 (Translated, validated)	450	2–6 months	Cross-sectional	Primary healthcare centres	17.8
Taiwan	Tsao et al. [135]	EPDS \geq 13 (Translated, validated)	162	6 weeks	Longitudinal cohort	Postnatal clinic at regional hospitals	24.1
	Lee et al. [136]	BDI-II \geq 14 (Translated, validated)	60	5–8 weeks	Cross-sectional	Infertility treatment centre	25
Turkey	Bolak Boratav et al. [137]	EPDS \geq 12 (Translated, validated)	87	3–6 months	Longitudinal	Obstetrics and gynaecology clinic	48.3
	Cankorur et al. [138]	EPDS \geq 13 (Translated, validated)	578	2, 6 months	Cohort	Mother and child centres	26.1
	Kirkan et al. [139]	$EPDS \ge 13$ (Translated, validated)	360	6 weeks	Prospective	City centre	13.3

281

Region/Country	Authors	Instruments	Sample size (postnatal women)	Time of assessment (after delivery)	Study design	Study setting	Prevalence (%)
	Turkcapar et al. [140]	EPDS ≥ 14 (Translated, validated)	540	6–8 weeks	Prospective	Specialized tertiary obstetrics and gynaecology hospital	15.4
	Annagur et al. [141]	EPDS \geq 13 (Translated, validated)	197	6 weeks	Prospective	University hospital	14.2
	Po çan et al. [142]	EPDS \geq 13 (Translated, validated)	187	4–6 weeks	Cross-sectional	University hospital	28.9
	Kirpinar et al. [143]	$EPDS \ge 13$ (Translated, validated)	479	6 weeks	Prospective	Primary heath care centres	14
	Akyuz et al. [144]	PDSS ≥ 65 (Translated, validated)	156	4–6 weeks	Cohort	Hospitals	19.9
	Dindar and Erdogan [145]	$EPDS \ge 12$ (Translated, validated)	679 mothers	1–12 months	Descriptive design	Public health centres	25.6
UAE	Hamdan and Tamim [146]	EPDS ≥ 10 , MINI (Translated, validated)	137	2 months	Prospective	Maternal and child health centre	5.9, 10.1
	Green et al. [147]	$EPDS \ge 13$ (Translated, validated)	86, 56	3, 6 months	Longitudinal study	Government maternity hospital	22, 12.5

282

Region/Country	Authors	Instruments	Sample size (postnatal women)	Time of assessment (after delivery)	Study design	Study setting	Prevalence (%)
Vietnam	Murray et al. [148]	EPDS ≥ 13 (Translated, validated)	431	1–6 months	Cross-sectional	Commune health centre	18.1

Italic: From initial review only.

Bold: Duplicates (both in initial and updated review).

4. Discussion and conclusion

This review found that the prevalence of PND ranged from 4.0–63.9% with Japan and America recording the lowest and highest rates of PND, respectively [9,10]. Within continents, a wide variation in reported prevalence was also found. This finding is consistent with an earlier finding of a review of 143 studies across 40 countries that identified that the prevalence of PND ranged from 0–60% [21]. As with that review, this present review also indicated that the widely-cited prevalence of PND of 10–15% [149] does not represent the actual magnitude of PND problems worldwide. However, it should be noted that prevalence reported within this review was mainly based on self-report measures. Self-report measures have been found to give higher prevalence estimates than diagnostic tools [150]. This could explain the higher range of the prevalence reported in this study compared to the previous review.

Prevalence of PND can also vary depending on when the assessment is performed. For instance, assessing depressive symptoms in the postnatal period may inadvertently capture the common physiological or emotional responses to pregnancy and caring for an infant. Therefore, selective use of specific tools to screen women at higher risk for postpartum depression is recommended [151].

The willingness of a woman to admit to symptoms of PND may also influence the reported prevalence and this can vary across cultures as the label of PND may be unacceptable in some groups and may not be used at all [19]. Studies that have aimed to understand women's experiences and perceptions of PND have suggested that the majority of women were reluctant to disclose their depressive symptoms to healthcare providers [12,13,152]. There were many reasons why women did not reveal their inner turmoil but these were commonly linked with the stigmatization of a PND diagnosis, such as concern that it would make them "feel weak", fear they would be judged as a "bad mother", and fear of having their children referred to social services [152]. Stigma related to PND was found across a range of cultures and appeared to contribute to the women's feelings of being "viewed differently" from other mothers in their culture [153–155].

Although the reasons for the wide range of prevalence shown in this present review may also be explained by inconsistency in the estimated sensitivity and specificity of the EPDS (used in the majority of the studies in this review), it could also be linked to cross-cultural differences and the way in which women understand and interpret items in the EPDS. The EPDS was designed specifically by Cox et al. [156] to identify symptoms of PND. The EPDS consists of 10 statements describing depressive symptoms with some reverse coded items with four possible responses, 0, 1, 2, and 3, with each score relating to PND symptoms severity or duration. The total score is calculated by adding together the scores for each of the ten items with an overall score ranging from 0 to 30. Cut off scores for screening are typically set at ≥ 10 or ≥ 13 . The reliability and validity of the Malay version of the EPDS has been verified [157,158]. It was found to have good internal consistency with Cronbach's alpha 0.86, and split half reliability with Spearman split half coefficient 0.83 [158]. The score of 11.5 represents the optimum cut-off point for 72.7% sensitivity, 95% specificity, and a positive predictive value of 80% [157]. The cut off of 11/12 was recommended to identify a woman at risk of developing PND [121,158].

Whilst it is understandable that the process of translation of the instruments and attempts to maintain the homogeneity of the interpretation of the questions had been considered, some cultures may define unique clusters of symptoms that differ from the western concept of PND [159].

Malaysia, a multi-ethnic country located in Southeast Asia comprises of three main races, including Malay (53.3%), Chinese (26.0%) and Indian (7.7%) [160]. Malaysia has a wide-range of cultural and ethnic backgrounds and this offers an ideal opportunity to understand the different role of cultures and postnatal practices in relation to PND. There are some small differences in postnatal practices among the three main cultures in Malaysia, such as in defining the period of the confinement. Within the Malaysian communities, the postnatal period is commonly referred to as postnatal confinement. In Malay society, the postnatal period is called *masa dalam pantang* [161] and both mother and baby are expected to remain house-bound for around 44 days. In Chinese communities, the postnatal period is the point from the baby's birth up to one month later, whereas the postpartum period in the Indian community refers to the period after the childbirth until between 30 and 40 days later [162]. Given that Malaysian's women have different cultural backgrounds compared to western cultures, the standard measurements that have been developed within western cultures like the EPDS, may not capture the localised expressions of depressive symptoms, and therefore lack conceptual equivalence. It may be possible that the women across cultures have different explanations of their PND experience which may go beyond the 10 items included in the EPDS.

Although there are questionnaires available to assess postnatal mental illness, these were generated based on western women's experiences which may not fully represent the signs and symptoms experienced by Malaysian women. Using any of these tools to detect postnatal mental illness among Malaysian women may therefore not be valid.

The prevalence of PND in Malaysia ranged from 6.8–27.3%, which has shown that the cases of PND were not as low as had initially been reported by two earlier reviews [20,21]. In their international review of prevalence of PND, Halbreich and Karkun [21] reported that there were very few reports of PND in Malaysia with a rate of only 3.9%. Similarly, Klainin and Athur [20] stated that the prevalence of PND in Malaysia was only 3.5%, the lowest prevalence reported in Asian countries. Their finding was based on the review of 64 studies from 17 Asian countries conducted between 1998 and 2008. Both reviews presented their findings based on the only one Malaysian study published in 1997 [163]. This study was the earliest published study on the prevalence of PND in Malaysia. Kit et al. [163] conducted their study among 154 postnatal women from three main Malaysian cultural backgrounds; Malay, Chinese and Indian and reported that the rate of PND in Malaysia at 4–6 weeks was 20.7%, but they also based this on only one study. The prevalence of PND reported in this present review was based on the results of five current studies in Malaysia, and this may increase confidence in the findings.

It seems clear that the rates of PND in Malaysia are not as low as reported by the international and Asian studies. Yet it is still unclear whether the wide range of reported prevalence of PND is due to variation in actual cases or to incorrect reports caused by use of instruments to diagnose PND that are inappropriate to the population and culture in Malaysia where, for example, there may be the stigma of a socially unacceptable reaction. Although the instruments used in the studies of the prevalence of PND (such as the EPDS) were translated into the Malay language items covered in these instruments may not fully match Malaysian understanding of PND. Therefore, there is a need for a screening scale that can measure the symptoms of PND as experienced by Malaysian women.

Despite contributing to understanding of the scale of PND problems across 50 countries, this review has four limitations that should be addressed. First, it only included the English/Malay articles in the chosen databases, which may have limited the generalisability of the findings. Second,

the methodological quality of the included papers was not assessed, therefore the time of assessment of PND and inclusion criteria (such as maternal age, presence of medical and obstetrical problems, and socioeconomic status) varied across the studies. However, an effort has been made to include only rates reported after four weeks postnatal, therefore minimising the possibility of the inclusion of postnatal blues instead of PND. Third, this study did not conduct a meta-analysis of the prevalence. Fourth, this study uses two different sets of search terms, which may have resulted in some missed studies during the much more limited original review.

Overall, the reported rates of PND in Malaysia are much higher than that previously documented with a range of 6.8–27.3%. The reasons of this variability may not be fully explained using review methods. It is unclear whether variation is due to variation in actual cases or to the use of inappropriate instruments in assessing PND. This review recommends a meta-analysis study and a complementary qualitative study that could explain the nature of PND experience in Malaysia and address reasons for reported variation in prevalence.

Conflict of interest

All authors declare no conflict of interest in this paper.

References

- 1. World Health Organization, Maternal mental health and child development in low and middle-income countries, 2008. Available from: www.who.int/mental_health/prevention/suicide/mmh_jan08_meeting_report.pdf.
- 2. Lovejoy MC, Graczyk PA, O'Hare E, et al. (2000) Maternal depression and parenting behavior: A meta-analytic review. *Clin Psychol Rev* 20: 561–592.
- 3. Beck CT (1999) Maternal depression and child behaviour problems: A meta-analysis. *J Adv Nurs* 29: 623–629.
- 4. Goodman SH, Rouse MH, Connell AM, et al. (2011) Maternal depression and child psychopathology: A meta-analytic review. *Clin Child Fam Psychol Rev* 14: 1–27.
- 5. Grace SL, Evindar A, Stewart DE (2003) The effect of postpartum depression on child cognitive development and behavior: A review and critical analysis of the literature. *Arch Women's Men Health* 6: 263–274.
- 6. Milgrom J, Schembri C, Ericksen J, et al. (2011) Towards parenthood: An antenatal intervention to reduce depression, anxiety and parenting difficulties. *J Affect Disord* 130: 385–394.
- 7. Cameron EE, Sedov ID, Tomfohr-Madsen LM (2016) Prevalence of paternal depression in pregnancy and the postpartum: an updated meta-analysis. *J Affect Disord* 206: 189–203.
- 8. Goodman P, Mackey MC, Tavakoli AS (2004) Factors related to childbirth satisfaction. *J Adv Nurs* 46: 212–219.
- 9. Paulson JF, Bazemore SD (2010) Prenatal and postpartum depression in fathers and its association with maternal depression: A meta-analysis. *JAMA* 303: 1961–1969.
- 10. Edhborg M, Nasreen HE, Kabir ZN (2015) "I can't stop worrying about everything" experiences of rural Bangladeshi women during the first postpartum months. *Int J Qual Stud Health Well-being* 10: 26226.

- 11. Gao L, Chan SW, You L, et al. (2010) Experiences of postpartum depression among first-time mothers in mainland China. *J Adv Nurs* 66: 303–312.
- 12. Coates R, Ayers S, Visser RD (2014) Women's experiences of postnatal distress: A qualitative study. *BMC Pregnancy Childbirth* 14: 359.
- 13. Shafiei T, Small R, Mclachlan H (2015) Immigrant Afghan women's emotional well-being after birth and use of health services in Melbourne, Australia. *Midwifery* 31: 671–677.
- 14. Wittkowski A, Zumla A, Glendenning S, et al. (2012) The experience of postnatal depression in South Asian mothers living in Great Britain: A qualitative study. *J Reprod Infant Psychol* 30: 480–492.
- 15. Homewood E, Tweed A, Cree M, et al. (2009) Becoming occluded: The transition to motherhood of women with postnatal depression. *Qual Res Psychol* 6: 313–329.
- O'Mahony JM, Donnelly TT, Raffin BS, et al. (2012) Barriers and facilitators of social supports for immigrant and refugee women coping with postpartum depression. *Ans Adv Nurs Sci* 35: E42–E56.
- Vik K, Hafting M (2012) "Smile through it!" Keeping up the facade while suffering from postnatal depressive symptoms and feelings of loss: Findings of a qualitative study. *Psychology* 3: 810–817.
- 18. Haviland WA, Fedorak SA, Lee RB (2008) Cultural Anthropology: The Human Challenge. Toronto: Thomson Nelson.
- 19. Posmontier B, Waite R (2011) Social energy exchange theory for postpartum depression. J Transcult Nurs 22: 15–21.
- 20. Klainin P, Arthur DG (2009) Postpartum depression in Asian cultures: A literature review. *Int J Nurs Stud* 46: 1355–1373.
- 21. Halbreich U, Karkun S (2006) Cross-cultural and social diversity of prevalence of PPD and depressive symptoms. *J Affect Disord* 91: 97–111.
- 22. Evins GG, Theofrastous JP, Galvin SL (2000) Postpartum depression: A comparison of screening and routine clinical evaluation. *Am J Obstet Gynecol* 182: 1080–1082.
- 23. Peters M, Godfrey C, McInerney P, et al. (2015) The Joanna Briggs Institute reviewers' manual: Methodology for JBI scoping reviews. Available from: http://joannabriggs.org/assets/docs/sumari/Reviewers-Manual_Methodology-for-JBI-Scoping-Reviews_2015_v2.pdf.
- 24. Levine JA, Bukowinski AT, Sevick CJ, et al. (2015) Postpartum depression and timing of spousal military deployment relative to pregnancy and delivery. *Arch Gynecol Obstet* 292: 549–558.
- 25. Stone SL, Diop H, Declercq E, et al. (2015) Stressful events during pregnancy and postpartum depressive symptoms. *J Womens Health* 24: 384–393.
- 26. Lynch CD, Prasad MR (2014) Association between infertility treatment and symptoms of postpartum depression. *Fertil Steril* 102: 1416–1421.
- 27. Sidebottom AS, Hellerstedt WL, Harrison PA, et al. (2014) An examination of prenatal and postpartum depressive symptoms among women served by urban community health centers. *Arch Womens Ment Health* 17: 27–40.
- 28. Abbasi S, Chuang CH (2013) Unintended Pregnancy and Postpartum Depression Among First-Time Mothers. *J Womens Health* 22: 412–416.

- Dolbier CL, Rush TE, Sahadeo LS, et al. (2013) Relationships of Race and Socioeconomic Status to Postpartum Depressive Symptoms in Rural African American and Non-Hispanic White Women. *Matern Child Health J* 17: 1277–1287.
- 30. Pooler J, Perry DF, Ghandour RM (2013) Prevalence and Risk Factors for Postpartum Depressive Symptoms Among Women Enrolled in WIC. *Matern Child Health J* 17: 1969–1980.
- 31. Schachman K, Lindsey L (2013) A Resilience Perspective of Postpartum Depressive Symptomatology in Military Wives. *J Obstet Gynecol Neonat Nurs* 42: 157–167.
- 32. Sweeney AC, Fingerhut R (2013) Examining Relationships Between Body Dissatisfaction, Maladaptive Perfectionism, and Postpartum Depression Symptoms. J Obstet Gynecol Neonat Nurs 42: 551–561.
- Wisner KL, Sit DKY, McShea MC, et al. (2013) Onset Timing, Thoughts of Self-harm, and Diagnoses in Postpartum Women with Screen-Positive Depression Findings. *JAMA Psychiatry* 70: 490–498.
- 34. Dagher RK, Shenassa ED (2012) Prenatal health behaviors and postpartum depression: Is there an association? *Arch Womens Ment Health* 15: 31–37.
- 35. Gress-Smith JL, Luecken LJ, Lemery-Chalfant K, et al. (2012) Postpartum Depression Prevalence and Impact on Infant Health, Weight, and Sleep in Low-Income and Ethnic Minority Women and Infants. *Matern Child Health J* 16: 887–893.
- Kornfeld BD, Bair-Merritt MH, Frosch E, et al. (2012) Postpartum Depression and Intimate Partner Violence in Urban Mothers: Co-Occurrence and Child Healthcare Utilization. *J Pediatr* 161: 348–353.
- 37. Beck CT, Gable RK, Sakala C, et al. (2011) Postpartum Depressive Symptomatology: Results from a Two-Stage US National Survey. *J Midwifery Women's Health* 56: 427–435.
- Gjerdingen D, Crow S, Mcgovern P, et al. (2011) Changes in depressive symptoms over 0–9 months postpartum. J Womens Health 20: 381–386.
- 39. Wang L, Wu T, Anderson JL (2011) Prevalence and Risk Factors of Maternal Depression During the First Three Years of Child Rearing. *J Womens Health* 20: 711–718.
- 40. Murphy PK, Mueller M, Hulsey TC, et al. (2010) An exploratory study of postpartum depression and vitamin d. *J Am Psychiatr Nurses Assoc* 16: 170–177.
- Le H, Perry DF, Ortiz G (2010) The postpartum depression screening scale-Spanish version: Examining the psychometric properties and prevalence of risk for postpartum depression. J Immigr Minor Health 12: 249–258.
- 42. Sorenson DS, Tschetter L (2010) Prevalence of Negative Birth Perception, Disaffirmation, Perinatal Trauma Symptoms, and Depression Among Postpartum Women. *Perspect Psychiatr Care* 46: 14–25.
- 43. Mcgrath JM, Records K, Rice M (2008) Maternal depression and infant temperament characteristics. *Infant Behav Dev* 31: 71–80.
- 44. Verreault N, Costa DD, Marchand A, et al. (2014) Rates and risk factors associated with depressive symptoms during pregnancy and with postpartum onset. *J Psychosom Obstet Gynaecol* 35: 84–91.
- 45. Dennis CL, Heaman M, Vigod S (2012) Epidemiology of postpartum depressive symptoms among canadian women: regional and national results from a cross-sectional survey. *Can J Psychiatry* 57: 537–546.

- Motzfeldt I, Andreasen S, Pedersen AL, et al. (2014) Prevalence of postpartum depression in Nuuk, Greenland—a cross-sectional study using Edinburgh Postnatal Depression Scale. Int J Circumpolar Health 72: 1–6.
- 47. Mathisen SE, Glavin K, Lien L, et al. (2013) Prevalence and risk factors for postpartum depressive symptoms in Argentina: a cross-sectional study. *Int J Womens Health* 5: 787–793.
- 48. Rebelo F, Farias DR, Struchiner CJ, et al. (2016) Plasma adiponectin and depressive symptoms during pregnancy and the postpartum period: A prospective cohort study. *J Affect Disord* 194: 171–179.
- 49. Matijasevich A, Murray J, Cooper PJ, et al. (2015) Trajectories of maternal depression and off spring psychopathology at 6 years: 2004 Pelotas cohort study. *J Affect Disord* 174: 424–431.
- 50. Melo EF, Cecatti JG, Pacagnella RC, et al. (2012) The prevalence of perinatal depression and its associated factors in two different settings in Brazil. *J Affect Disord* 136: 1204–1208.
- 51. Lobato G, Moraes CL, Dias AS, et al. (2011) Postpartum depression according to time frames and sub-groups: A survey in primary health care settings in Rio de Janeiro, Brazil. *Arch Womens Ment Health* 14: 187–193.
- 52. Pinheiro KAT, Pinheiro RT, da Silva RA, et al. (2011) Chronicity and severity of maternal postpartum depression and infant sleep disorders: A population-based cohort study in southern Brazil. *Infant Behav Dev* 34: 371–373.
- 53. Lara MA, Navarrete L, Nieto L, et al. (2015) Prevalence and incidence of perinatal depression and depressive symptoms among Mexican women. *J Affect Disord* 175: 18–24.
- 54. Guo N, Bindt C, Te BM, et al. (2013) Association of antepartum and postpartum depression in Ghanaian and Ivorian women with febrile illness in their offspring: A prospective birth cohort study. *Am J Epidemiol* 178: 1394–1402.
- 55. Alami KM, Kadri N, Berrada S (2006) Prevalence and psychosocial correlates of depressed mood during pregnancy and after childbirth in a Moroccan sample. *Arch Womens Ment Health* 9: 343–346.
- 56. Abiodun OA (2006) Postnatal depression in primary care populations in Nigeria. *Gen Hosp Psychiatry* 28: 133–136.
- 57. Stellenberg EL, Abrahams JM (2015) Prevalence of and factors influencing postnatal depression in a rural community in South Africa. *Afr Primary Health Care Fam Med* 7: E1–E8.
- 58. Khalifa DS, Glavin K, Bjertness E, et al. (2015) Postnatal depression among Sudanese women: Prevalence and validation of the Edinburgh Postnatal Depression Scale at 3 months postpartum. *Int J Womens Health* 7: 677–684.
- 59. Leahy-Warren P, Mccarthy G, Corcoran P (2011) Postnatal depression in first-time mothers: Prevalence and relationships between functional and structural social support at 6 and 12 weeks postpartum. *Arch Psychiatr Nurs* 25: 174–184.
- 60. Gaillard A, Strat YL, Mandelbrot L, et al. (2014) Predictors of postpartum depression: Prospective study of 264 women followed during pregnancy and postpartum. *Psychiatry Res* 2015: 341–346.
- 61. Lambrinoudaki I, Rizos D, Armeni E, et al. (2010) Thyroid function and postpartum mood disturbances in Greek women. *J Affect Disord* 121: 278–282.
- 62. Koutra K, Vassilaki M, Georgiou V, et al. (2014) Antenatal maternal mental health as determinant of postpartum depression in a population-based mother—child cohort (Rhea Study) in Crete, Greece. *Soc Psychiatry Psychiatr Epidemiol* 49: 711–721.

- 63. Leonardoua AA, Zervasa YM, Papageorgioua CC, et al. (2009) Validation of the Edinburgh Postnatal Depression Scale and prevalence of postnatal depression at two months postpartum in a sample of Greek Mothers. *J Reprod Infant Psychol* 27: 28–39.
- 64. Goecke TW, Voigt F, Faschingbauer F, et al. (2012) The association of prenatal attachment and perinatal factors with pre- and postpartum depression in first-time mothers. *Arch Gynecol Obstet* 286: 309–316.
- 65. Zaers S, Waschke M, Ehlert U (2008) Depressive symptoms and symptoms of post-traumatic stress disorder in women after childbirth. *J Psychosom Obstet Gynecol* 29: 61–71.
- 66. Kozinszky Z, Dudas RB, Csatordai S, et al. (2011) Social dynamics of postpartum depression: A population-based screening in South-Eastern Hungary. *Soc Psychiatry Psychiatr Epidemiol* 46: 413–423.
- 67. Elisei1 S, Lucarini E, Murgia N, et al. (2013) Perinatal depression: A study of prevalence and of risk and protective factors. *Psychiatr Danubina* 25: 258–262.
- 68. Giardinelli L, Innocenti A, Benni L, et al. (2012) Depression and anxiety in perinatal period: Prevalence and risk factors in an Italian sample. *Arch Womens Ment Health* 15: 21–30.
- 69. Banti S, Mauri M, Oppo S, et al. (2011) From the third month of pregnancy to 1 year postpartum. Prevalence, incidence, recurrence, and new onset of depression. Results from the Perinatal Depression—Research & Screening Unit study. *Compr Psychiatry* 52: 343–351.
- 70. Meijer JL, Beijers C, van Pampus MG, et al. (2014) Predictive accuracy of Edinburgh Postnatal Depression Scale assessment during pregnancy for the risk of developing postpartum depressive symptoms: A prospective cohort study. *R Coll Obstet Gynaecol* 121: 1604–1610.
- Meltzer-Brody S, Boschloo L, Jones I, et al. (2013) The EPDS-Lifetime: Assessment of lifetime prevalence and risk factors for perinatal depression in a large cohort of depressed women. *Arch Womens Ment Health* 16: 1–4.
- 72. Glavin K, Smith L, Sørum R (2009) Prevalence of postpartum depression in two municipalities in Norway. *Scand J Caring* Sci 23: 705–710.
- 73. Figueiredo B, Conde A (2011) Anxiety and depression in women and men from early pregnancy to 3-months postpartum. *Arch Womens Ment Health* 14: 247–255.
- 74. Maia BR, Marques M, Bos S, et al. (2011) Epidemiology of perinatal depression in Portugal categorical and dimensional approach. *Acta Med Port* 24: 443–448.
- 75. Marques M, Bos S, Soares MJ, et al. (2011) Is insomnia in late pregnancy a risk factor for postpartum depression/depressive symptomatology? *Psychiatry Res* 186: 272–280.
- 76. Dudek D, Jaeschke R, Siwek M, et al. (2014) Postpartum depression: Identifying associations with bipolarity and personality traits. Preliminary results from across-sectional study in Poland. *Psychiatry Res* 215: 69–74.
- 77. Dmitrovic BK, Dugalić MG, Balkoski GN, et al. (2014) Frequency of perinatal depression in Serbia and associated risk factors. *Int J Soc Psychiatry* 60: 528–532.
- 78. Escriba-Aguir V, Artazcoz L (2011) Gender differences in postpartum depression: A longitudinal cohort study. *J Epidemiol Comm Health* 65: 320–326.
- 79. Agnafors S, Sydsjo G, de Keyser L, et al. (2013) Symptoms of Depression Postpartum and 12 years Later-Associations to Child Mental Health at 12 years of Age. *Matern Child Health J* 17: 405–414.

- 80. Kerstis B, Engström G, Sundquist K, et al. (2012) The association between perceived relationship discord at childbirth and parental postpartum depressive symptoms: A comparison of mothers and fathers in Sweden. *Upsala J Med Sci* 117: 430–438.
- 81. Grote V, Vik T, von Kries R, et al. (2010) The European Childhood Obesity Trial Study Group Maternal postnatal depression and child growth: A European cohort study. *BMC Pediatr* 10: 1–8.
- 82. Mcmahon CA, Boivin J, Gibson FL, et al. (2015) Older maternal age and major depressive episodes in the first two years after birth: Findings from the Parental Age and Transition to Parenthood Australia (PATPA) study. *J Affect Disord* 175: 454–462.
- 83. Woolhouse H, Gartland D, Perlen S, et al. (2014) Physical health after childbirth and maternal depression in the first 12 months postpartum: Results of an Australian nulliparous pregnancy cohort study. *Midwifery* 30: 378–384.
- 84. Wynter K, Rowe H, Fisher J (2013) Common mental disorders in women and men in the first six months after the birth of their first infant: A community study in Victoria, Australia. *J Affect Disord* 15: 980–985.
- 85. Mcmahon CA, Boivin J, Gibson FL, et al. (2011) Older first-time mothers and early postpartum depression: A prospective cohort study of women conceiving spontaneously or with assisted reproductive technologies. *Fertil Steril* 96: 1218–1224.
- 86. Austin MV, Hadzi-Pavlovic D, Priest SR, et al. (2010) Depressive and anxiety disorders in the postpartum period: How prevalent are they and can we improve their detection? *Arch Womens Ment Health* 13: 395–401.
- 87. Brooks J, Nathan E, Speelman C, et al. (2009) Tailoring screening protocols for perinatal depression: Prevalence of high risk across obstetric services in Western Australia. *Arch Womens Ment Health* 12: 105–112.
- 88. Bilszta JLC, Gu YZ, Meyer D, et al. (2008) A geographic comparison of the prevalence and risk factors for postnatal depression in an Australian population. *Aust N Z J Public Health* 32: 424–430.
- 89. Milgrom J, Gemmill AW, Bilszta JL, et al. (2008) Antenatal risk factors for postnatal depression: A large prospective study. *J Afferct Disord* 108: 147–157.
- 90. Abbott MW, Williams MM (2006) Postnatal depressive symptoms among Pacific mothers in Auckland: Prevalence and risk factors. *Aust N Z J Public Health* 40: 230–238.
- 91. Petrosyan D, Armenian HK, Arzoumanian K (2011) Interaction of maternal age and mode of delivery in the development of postpartum depression in Yerevan, Armenia. *J Affect Disord* 135: 77–81.
- 92. Al Dallal FH, Gran IN (2012) Postnatal depression among Bahraini women: Prevalence of symptoms and psychosocial risk factors. *East Mediterr Health J* 18: 432–438.
- 93. Edhborg M, Nasreen HE, Kabir ZN (2011) Impact of postpartum depressive and anxiety symptoms on mothers' emotional tie to their infants 2–3 months postpartum: A population-based study from rural Bangladesh. *Arch Womens Ment Health* 14: 307–316.
- 94. Gausia K, Fisher C, Ali M, et al. (2009) Magnitude and contributory factors of postnatal depression: A community-based cohort study from a rural subdistrict of Bangladesh. *Psychol Med* 39: 999–1007.
- 95. Deng AW, Xiong RB, Jiang TT, et al. (2014) Prevalence and risk factors of postpartum depression in a population-based sample of women in Tangxia Community, Guangzhou. *Asian Pac J Trop Med* 7: 244–249.
- 96. Wu M, Li X, Feng B, et al. (2014) Poor sleep quality of third-trimester pregnancy is a risk factor for postpartum depression. *Med Sci Monit* 20: 2740–2745.

- 97. Mao Q, Zhu LX, Su XY (2011) A comparison of postnatal depression and related factors between Chinese new mothers and fathers. *J Clin Nurs* 20: 645–652.
- 98. Ngai FW, Ngu SF (2015) Predictors of maternal and paternal depressive symptoms at postpartum. *J Psychosom Res* 78: 156–161.
- Lau Y, Wong DFK, Chan KS (2010) The utility of screening for perinatal depression in the second trimester among Chinese: A three-wave prospective longitudinal study. *Arch Womens Ment Health* 13: 153–164.
- 100. Bodhare TN, Sethi P, Bele SD, et al. (2015) Postnatal quality of life, depressive symptoms, and social support among women in Southern India. *Women Health* 55: 353–365.
- 101. Johnson AR, Edwin S, Joachim N, et al. (2015) Postnatal depression among women availing maternal health services in a rural hospital in South India. *Pak J Med Sci* 31: 408–413.
- 102. Shivalli S, Gururaj N (2015) Postnatal depression among rural women in South India: do socio-demographic, obstetric and pregnancy outcome have a role to play? *PLoS One* 10: 1–11.
- 103. Gupta S, Kishore J, Mala YM, et al. (2013) Postpartum depression in north Indian women: Prevalence and risk factors. *J Obstet Gynaecol India* 63: 223–229.
- 104. Abdollahi F, Etemadinezhad S, Lye MS (2016) Postpartum mental health in relation to sociocultural practices. *Taiwan J Obstet Gynecoly* 55: 76–80.
- 105. Hosseni SF, Fakoori E, Dastyar N, et al. (2015) Relation between postpartum depression and religious beliefs in women referring to health centers of Jiroft City in 2013. *Int J Rev Life Sci* 5: 1453–1457.
- 106. Abbasi M, Van dAO, Bewley C (2014) Persian couples' experiences of depressive symptoms and health-related quality of life in the pre- and perinatal period. J Psychosom Obstet Gynaecol 35: 16–21.
- 107. Sadat Z, Atrian MK, Alavi NM, et al. (2014) Effect of mode of delivery on postpartum depression in Iranian women. *J Obstet Gynaecol Res* 40: 172–177.
- 108. Goshtasebi A, Alizadeh M, Gandevani SB (2013) Association between maternal anaemia and postpartum depression in an urban sample of pregnant women in Iran. J Health Popul Nutr 31: 398–402.
- 109. Taherifard P, Delpisheh A, Shirali R, et al. (2013) Socioeconomic, psychiatric and materiality determinants and risk of postpartum depression in border city of ilam, Western Iran. *Depress Res Treat* 2013: 1–7.
- 110. Rouhi M, Usefi H, Hasan M, et al. (2012) Ethnicity as a risk factor for postpartum depression. *Br J Midwifery* 20: 419–426.
- 111. Kheirabadi GR, Maracy MR (2009) Perinatal depression in a cohort study on Iranian women. J Res Med Sci 15: 41–49.
- 112. Alfayumi-Zeadna S, Kaufman-Shriqui V, Zeadna A, et al. (2015) The association between sociodemographic characteristics and postpartum depression symptoms among arab-bedouin women in southern Israel. *Depress Anxiety* 32: 120–128.
- 113. Glasser S, Tanous M, Shihab S, et al. (2012) Perinatal depressive symptoms among arab women in Northern Israel. *Matern Child Health J* 16: 1197–1205.
- 114. Shimizu A, Nishiumi H, Okumura Y, et al. (2015) Depressive symptoms and changes in physiological and social factors 1 week to 4 months postpartum in Japan. *J Affect Disord* 179: 175–182.

- 115. Matsumoto K, Tsuchiya KJ, Itoh H, et al. (2011) Age-specific 3-month cumulative incidence of postpartum depression: The Hamamatsu Birth Cohort (HBC) Study. *J Affect Disord* 133: 607–610.
- 116. Miyake Y, Tanaka K, Sasaki S, et al. (2011) Employment, income, and education and risk of postpartum depression: The Osaka Maternal and Child Health Study. *J Affect Disord* 130: 133–137.
- 117. Mori T, Tsuchiya KJ, Matsumoto K, et al. (2011) Psychosocial risk factors for postpartum depression and their relation to timing of onset: The Hamamatsu Birth Cohort (HBC) Study. J Affect Disord 135: 341–346.
- 118. Mohammad KI, Gamble J, Creedy DK (2011) Prevalence and factors associated with the development of antenatal and postnatal depression among Jordanian women. *Midwifery* 27: e238–e245.
- 119. Park JH, Karmaus W, Zhang H (2015) Prevalence of and risk factors for depressive symptoms in Korean women throughout pregnancy and in postpartum period. *Asian Nurs Res* 9: 219–225.
- 120. El-Hachem C, Rohayem J, Khalil RB, et al. (2014) Early identification of women at risk of postpartum depression using the Edinburgh Postnatal Depression Scale (EPDS) in a sample of Lebanese women. *BMC Psychiatry* 14: 242.
- 121. Yusuff ASM, Tang L, Binns CW, et al. (2015) Prevalence and risk factors for postnatal depression in Sabah, Malaysia: A cohort study. *Women Birth* 28: 25–29.
- 122. Zainal NZ, Kaka AS, Ng CG, et al. (2012) Prevalence of postpartum depression in a hospital setting among Malaysian mothers. *Asia-Pac Psychiatry* 4: 144–149.
- 123. Kadir AA, Daud MNM, Yaacob MJ, et al. (2009) Relationship between obstetric risk factors and postnatal depression in Malaysian women. *Int Med J* 16: 101–106.
- 124. Azidah AK, Shaiful BI, Rusli N, et al. (2006) Postnatal depression and socio-cultural practices among postnatal mothers in Kota Bahru, Kelantan, Malaysia. *Med J Malaysia* 61: 76–83.
- 125. Wan Mohd Rushidi WM, Rashidi MS, Sobariah AA, et al. (2006) Depression after delivery among Malay women in Malaysia: The role of social support and traditional postpartum practices. *Malays J Psychiatry*.
- 126. Pollock JI, Manaseki-Holland S, Patel V (2009) Depression in Mongolian women over the first 2 months after childbirth: Prevalence and risk factors. *J Affect Disord* 116: 126–133.
- 127. Giri RK, Khatri RB, Mishra SR, et al. (2015) Prevalence and factors associated with depressive symptoms among post-partum mothers in Nepal. *BMC Res Notes* 8: 1–7.
- 128. Budhathoki N, Dahal M, Bhusal S, et al. (2012) Violence against Women by their Husband and Postpartum Depression. *J Nepal Health Res Counc* 10: 176–180.
- 129. Ho-Yen SD, Bondevik GT, Eberhard-Gran M, et al. (2006) The prevalence of depressive symptoms in the postnatal period in Lalitpur district, Nepal. *Acta Obstet Gynecol Scand* 85: 1186–1192.
- 130. Al Hinai FI, Al Hinai SS (2014) Prospective study on prevalence and risk factors of postpartum depression in Al-Dakhliya Governorate in Oman. *Oman Med J* 29: 198–202.
- 131. Husain N, Parveen A, Husain M, et al. (2011) Prevalence and psychosocial correlates of perinatal depression: A cohort study from urban Pakistan. *Arch Womens Ment Health* 14: 395–403.
- 132. Muneer A, Minhas FA, Nizami1 AT, et al. (2009) Frequency and associated factors for postnatal depression. *J Coll Physicians Surg Pak* 19: 236–239.
- 133. Bener A, Burgut FT, Ghuloum S, et al. (2012) A study of postpartum depression in a fast-developing country: Prevalence and related factors. *Int J Psychiatry Med* 43: 325–337.
- 134. Alasoom LI, Koura MR (2014) Predictors of Postpartum Depression in the Eastern Province Capital of Saudi Arabia. *J Fam Med Prim Care* 3: 146–150.

- 135. Tsao Y, Creedy DK, Gamble J (2015) Prevalence and psychological correlates of postnatal depression in rural Taiwanese women. *Health Care Women Int* 36: 457–474.
- 136. Lee SH, Liu LC, Kuo PC, et al. (2011) Postpartum depression and correlated factors in women who received in vitro fertilization treatment. *J Midwifery Womens Health* 56: 347–352.
- 137. Bolak BH, Toker O, Kuey L (2015) Postpartum depression and its psychosocial correlates: A longitudinal study among a group of women in Turkey. *Women Health* 56: 1–20.
- 138. Cankorur VS, Abas M, Berksun O, et al. (2015) Social support and the incidence and persistence of depression between antenatal and postnatal examinations in Turkey: A cohort study. *BMJ Open* 5: e006456.
- 139. Kirkan TS, Aydin N, Yazici E, et al. (2015) The depression in women in pregnancy and postpartum period: A follow-up study. *Int J Soc Psychiatry* 61: 343–349.
- 140. Turkcapar AF, Kadıoğlu N, Aslan E, et al. (2015) Sociodemographic and clinical features of postpartum depression among Turkish women: A prospective study. *BMC Pregnancy Childbirth* 15: 108.
- 141. Annagur A, Annagur BB, Sxahin A, et al. (2013) Is maternal depressive symptomatology effective on success of exclusive breastfeeding during postpartum 6 Weeks? *Breastfeed Med* 8: 53–57.
- 142. Po çan AG, Aki OE, Parlakg üm üs AH, et al. (2013) The incidence of and risk factors for postpartum depression at an urban maternity clinic in Turkey. *Int J Psychiatry Med* 46: 179–194.
- 143. Kirpinar I, Gozum S, Pasinlioglu T (2010) Prospective study of postpartum depression in eastern Turkey prevalence, socio-demographic and obstetric correlates, prenatal anxiety and early awareness. *J Clin Nurs* 19: 422–431.
- 144. Akyuz A, Seven M, Devran A, et al. (2010) Infertility history is it a risk factor for postpartum depression in Turkish women? *J Perinat Neonat Nurs* 24: 137–145.
- 145. Dindar I, Erdogan S (2007) Screening of Turkish women for postpartum depression within the first postpartum year: The risk profile of a community sample. *Public Health Nurs* 24: 176–183.
- 146. Hamdan A, Tamim H (2011) Psychosocial risk and protective factors for postpartum depression in the United Arab Emirates. *Arch Womens Ment Health* 14: 125–133.
- 147. Green K, Broome H, Mirabella J (2006) Postnatal depression among mothers in the United Arab Emirates: Socio-cultural and physical factors. *Psychol Health Med* 11: 425–431.
- 148. Murray L, Dunne MP, Vo TV, et al. (2015) Postnatal depressive symptoms amongst women in Central Vietnam: A cross-sectional study investigating prevalence and associations with social, cultural and infant factors. *BMC Pregnancy Childbirth* 15: 234.
- 149. O'Hara MW, Swain AM (1996) Rates and risk of postpartum depression—a meta-analysis. *Int Rev Psychiatry* 8: 37–54.
- 150. Ji S, Long Q, Newport DJ, et al. (2011) Validity of depression rating scales during pregnancy and the postpartum period: Impact of trimester and parity. *J Psyhiatr Res* 45: 213–219.
- 151. Agency for Healthcare Research and Quality, Evidence-based Practice Center Systematic Review Protocol Project Title: Efficacy and Safety of Screening for Postpartum Depression [Internet], 2012. Available from: https://effectivehealthcare.ahrq.gov/sites/default/files/pdf/depression-postpartumscreening_research-protocol.pdf.

- 152. Chew-Graham C, Sharp D, Chamberlain E, et al. (2009) Disclosure of symptoms of postnatal depression, the perspectives of health professionals and women: A qualitative study. *BMC Fam Pract* 10: 7.
- 153. O'Mahony JM, Donnelly TT, Raffin BS, et al. (2013) Cultural background and socioeconomic influence of immigrant and refugee women coping with postpartum depression. *J Immigr Minor Health* 15: 300–314.
- 154. Bilszta J, Ericksen J, Buist A, et al. (2010) Women's experience of postnatal depression beliefs and attitudes as barriers to care. *Aust J Adv Nurs* 27: 44–54.
- 155. Williamson V, Mccutcheon H (2007) The experiences of Australian women diagnosed with postnatal depression who received health professional intervention. *Mccutcheon H* 34: 39–44.
- 156. Cox JL, Holden JM, Sagovsky R (1987) Detection of postnatal depression. Development of the 10-item Edinburgh Postnatal Depression Scale. *Br J Psychiatry* 150: 782–786.
- 157. Kadir AA, Nordin R, Ismail SB, et al. (2004) Validation of the Malay Version of Edinburgh Postnatal Depression Scale for postnatal women in Kelantan, Malaysia. *Asia Pac Fam Med* 3: 9–14.
- 158. Mahmud WM, Awang A, Mohamed MN (2003) Revalidation of the Malay version of the Edinburgh Postnatal Depression Scale (EPDS) among Malay postpartum women attending the Bakar Bata Health Center in Alor Setar, Kedah, Northwest of Peninsular Malaysia. *Malays J Med Sci* 10: 71–75.
- 159. Grigoriadis S, Robinson GE, Fung K, et al. (2009) Traditional postpartum practices and rituals: Clinical implications. *Can J Psychiatry* 54: 834–840.
- 160. Khader FR (2012) The Malaysian experience in developing national identity, multicultural tolerance and understanding through teaching curricula: Lessons learned and possible applications in the Jordanian context. *Int J Humanit Soc Sci* 2: 270–288.
- 161. Ministry of Health Malaysia, Guideline on Malay postnatal care, Traditional Complementary Medicine in Malaysia, 2014. Available from: http://tcm.moh.gov.my/v4/pdf/handbook.pdf.
- 162. BabyCenter, Indian Confinement Practices [Internet], 2014. Available from: http://www.babycenter.com.my/a1042118/indian-confinement-practices.
- 163. Kit LK, Janet G, Jegasothy R (2010) Incidence of postnatal depression in Malaysian women. J Obstet Gynaecol Res 23: 85–89.
- 164. Norhayati M, Hazlina NN, Asrenee A, et al. (2015) Magnitude and risk factors for postpartum symptoms: A literature review. *J Affect Disord* 175: 34–52.



© 2018 the Author(s), licensee AIMS Press. This is an open access article distributed under the terms of the Creative Commons Attribution License (http://creativecommons.org/licenses/by/4.0)